ASPI-1040HI





> FEATURES:

- High saturation current.
- Low loss due to low DC resistance.
- Frequency application up to 3MHz.
- Low profile with max thickness 4.0mm.
- •100% lead free and meeted RoHS standard.
- Suitable for reflow soldering.
- High reliable SMD package

> APPLICATIONS:

- DC/DC converters in Notebook, Netbook, desktop and server
- Low profile, high current power supplies.

> STANDARD SPECIFICATIONS

goldstone P/N:	ASPI-1040HI Series
Operating Temperature & Humidity:	-55°C to +125°C (Including self generated heat)
Storage Temperature & Humidity:	+25°C to +35°C, 45% to 85% RH

Part Number	Inductance	Tolerance	DCR Typ	DCR Max	Saturation Current	Temperature Rise Current
Units	μН	%	m Ω	m Ω	A	A
Symbol	L	M			Isat*	Irms*
ASPI-1040HI-R16	0.16	M	0.50	0.65	75.0	40.0
ASPI-1040HI-R22	0.22	M	0.88	0.96	68.0	35.0
ASPI-1040HI-R47	0.47	M	1.55	1.70	40.0	30.0
ASPI-1040HI-1R0	1.00	M	3.00	3.30	28.0	18.0
ASPI-1040HI-4R7	4.70	M	17.00	20.20	15.0	8.5
ASPI-1040HI-100	10.00	M	27.00	30.00	8.5	7.5

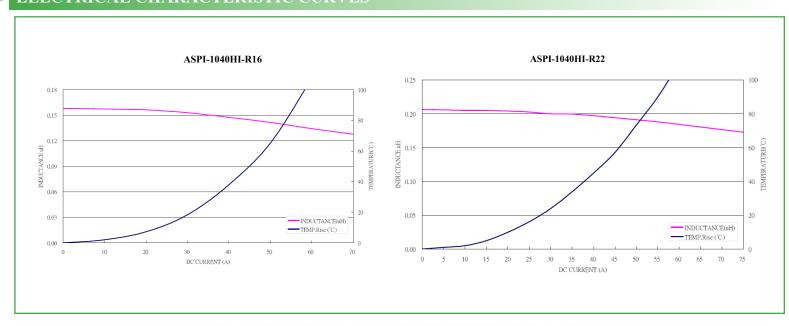
Test Conditions

Inductance is measured in HP-4284A Precision LCR Meter.

RDC is measured in HP-4338B milli ohm meter.(or equivalent).

- . Isat: Based on inductance change ($\Delta L/Lo : \leq -20\%$)
- . Irms: Based on temperature rise ($\Delta T : 40^{\circ}C \text{ TYP.}$)

ELECTRICAL CHARACTERISTIC CURVES

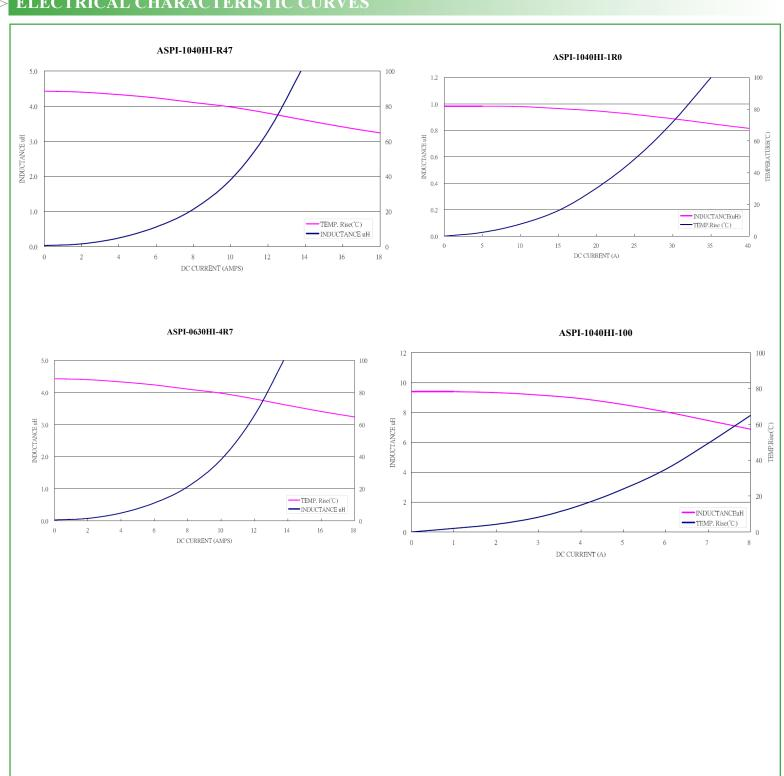


ASPI-1040HI





ELECTRICAL CHARACTERISTIC CURVES

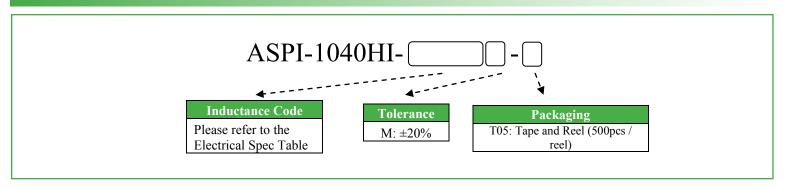


ASPI-1040HI

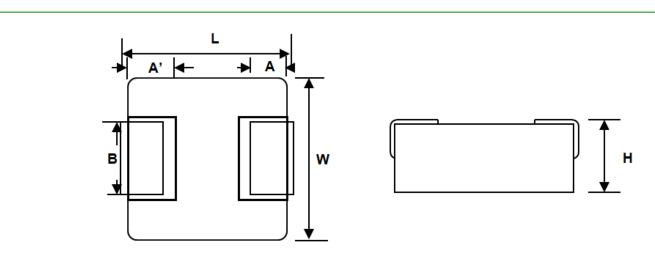




PART NUMBER IDENTIFICATION

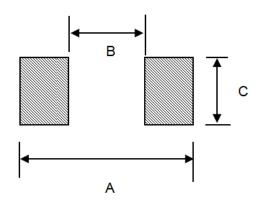


OUTLINE DRAWING:



A	A'	В	L	\mathbf{W}	H
2.0 ± 0.5	2.5 ± 0.1	3.0 ± 0.5	11.15 ± 0.35	10 ± 0.3	$4 \max (4.0 \pm 0.25 \text{ for R}16)$

Recommended Land Pattern



A	В	C
13.6	5.4	4.1

Dimension: mm

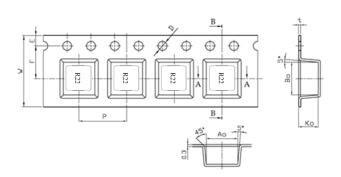
ASPI-1040HI

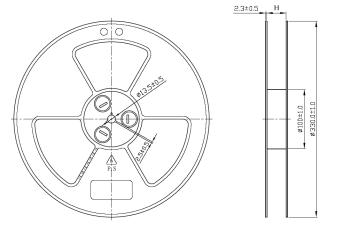




► TAPE & REEL:

T05: 500pcs / reel





A0	10.5
В0	11.5
K0	4.2
P	16.0
t	0.5
W	24
E	1.75
F	11.5
D	1.5

Dimension: mm

REFLOW PROFILE:

